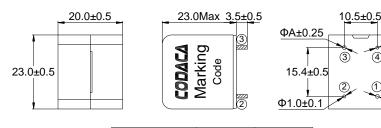
## Inductor for Digital AMP CPD2320S Series





## 1 Product Dimensions (mm)



Part No. 100 - 150 180 – 270 Dimension A 1.5 1.25 **Dimension B** 1.85 1.6

\* Date code will be changed by manufacture date.

### 2 Electrical Characteristics

Part No.	Inductance (µH)※1	D.C.R. (mΩ)		lsat (A)※2	Irms (A)※3
	±20%	Typical	Max.	Typical	Typical
CPD2320S-100M	10.0	11.0	13.2	40.0	10.0
CPD2320S-150M	15.0	12.0	14.4	35.0	9.80
CPD2320S-180M	18.0	21.5	25.8	34.0	7.30
CPD2320S-220M	22.0	23.5	28.2	32.0	7.00
CPD2320S-270M	27.0	27.8	33.4	30.0	6.40

#### **Outline:**

- Compact design saves PCB mounting area.
- Magnetically shielded structure: excellent resistance to electromagnetic interference (EMI).
- Litz wire winding, low AC loss, small parasitic capacitance.
- Wide temperature and low power consumption material, low core loss

#### Features:

- Core material: Ferrite
- Core and winding loss:
- www.codaca.com/DesignTool\_Power-Inductor-Loss-Comparison.html
- Environmental: RoHS compliant, halogen free.
- Weight: 35.87g
- Moisture Sensitivity: Level (MSL) 1
- (Unlimited floor life at <30°C / 85% relative humidity)
- Operating temperature range:  $-40^{\circ}C \sim +125^{\circ}C$
- (Including coil's temperature rise).
- Storage temperature range: -40°C~+125°C

#### Application:

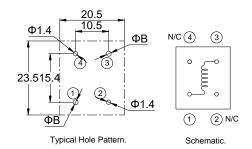
4

1

- Digital Ampilifier (Class-D Amp).
- High-output of AV Amplifiers.

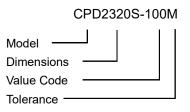
Φ1.0±0.1

ΦA±0.25



- All data is tested on 25°C ambient temperature
- 1. Inductance measure condition at 100kHz.1.0V.
- 2. Isat: the actual value of DC current when the Inductance decrease 25% of its initial Value.
- 3. Irms: The actual value of DC current when the Temperature rise is  $\Delta T40^{\circ}C(Ta=25^{\circ}C)$ .

### 3 How to Order

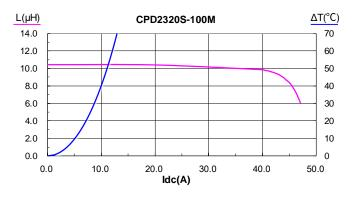


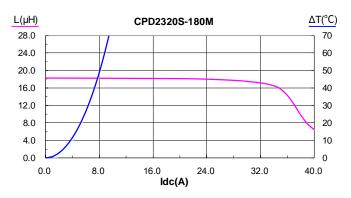
## CODACA ELECTRONIC CO., LTD

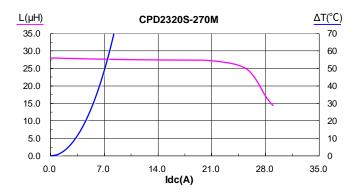
TEL: +86 755 89585372 FAX: +86 755 89585280 http://www.codaca.com E-mail: info@codaca.com

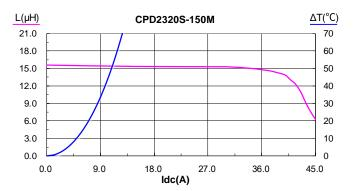
# Inductor for Digital AMP CPD2320S Series

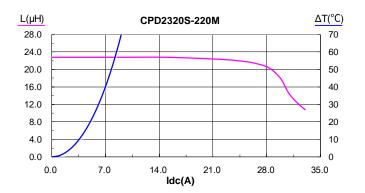
### 4 Saturation Current vs Temperature Rise Current Curve







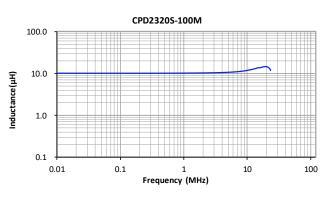


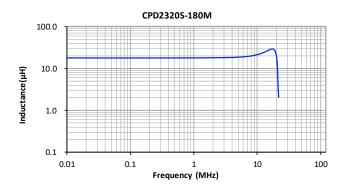


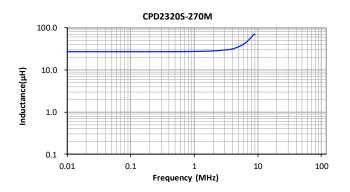
### CODACA ELECTRONIC CO., LTD

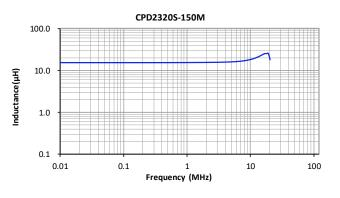
# Inductor for Digital AMP CPD2320S Series

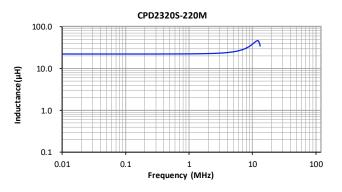
## 5 L vs Frequency







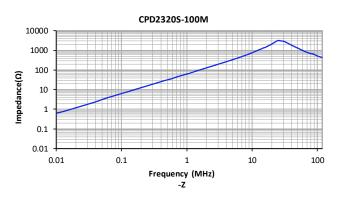


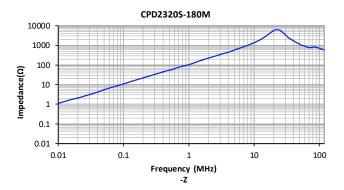


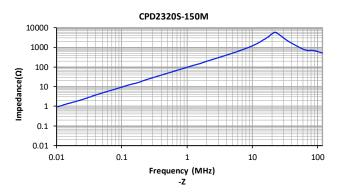
### CODACA ELECTRONIC CO., LTD

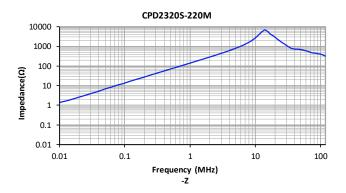
# Inductor for Digital AMP CPD2320S Series

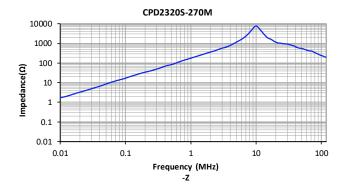
### 6 Impedance vs Frequency









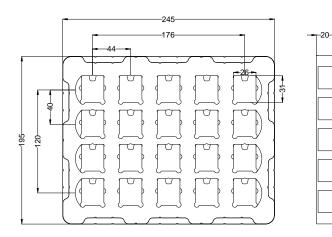


## CODACA ELECTRONIC CO., LTD

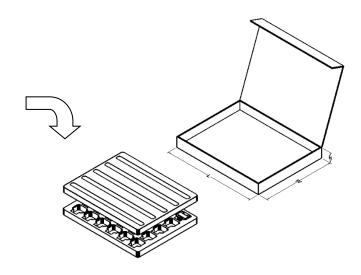


### 7 Packing Specification

7.1 Plastic Tray Dimensions (mm)

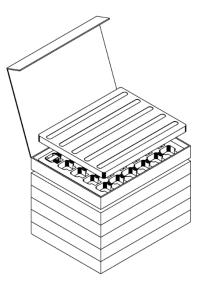


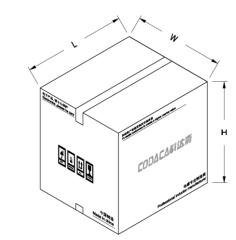
Packaging Unit (Pcs)	Material	
20	APET	



L typ	W typ	H typ	No. of Tray (Pcs)	Packaging Unit(Pcs)	Material
265	205	30	1	20	Paper

### 7.2 Packing(mm)





L typ	W typ	H typ	No. of Inner Carton	Packaging Unit( Pcs)	Material
275	232	261	8	160	Paper

## CODACA ELECTRONIC CO., LTD

 TEL: +86 755 89585372
 FAX: +86 755 89585280

 http://www.codaca.com
 E-mail: info@codaca.com

This product is not authorized for use in any application related to safety. Specification subject to change without notice. Please check web site for latest information.

### 8 Notice of Use

8.1 Product in packing storage condition : temperature  $5 \sim 40^{\circ}$ C, RH  $\leq 70\%$ .

If taking out for use, the remaining products should be sealed in plastic bags and preserved in accordance with the above conditions, to avoid oxidation of terminals (electrodes), affecting soldering status.

- 8.2 A storage of Codaca Electronic products for longer than 12 months is not recommended, Within other effects, the terminals may suffer degradation, resulting in bad solderability. Therefore, all products shall be used within the period of 12 months based on the day of shipment.
- 8.3 Do not keep products in unsuitable storage conditions, such as areas susceptible to high temperatures, high humidity, dust or corrosion.
- 8.4 Always handle products with care.
- 8.5 Don't touch electrodes directly with bare hands as oil secretions may inhibit soldering. Always ensure optimum conditions for soldering.
- 8.6 When this product will be used on a similar or new project to the original one, sometimes it might be unable to satisfy the specifications due to different condition of usage.
- 8.7 This inductor itself does not have any protective function in abnormal condition, such as overload, short-circuit, open-circuit conditions, etc. Therefore, it shall be confirmed that there is no risk of smoke, fire, dielectric withstand voltage, insulation resistance, etc., or use in abnormal conditions protective devicesor protection circuit in the end product.
- 8.8 Hi-Pot test with higher voltage than spec value will damage insulating material and shorten its life.
- 8.9 If using in potting compound, the magnet wire coating might be damaged, please consult with us.
- 8.10 Refrain from rinsing product. If necessary, please consult with us.
- 8.11 Codaca Electronic products without "V" prefix are qualified for industrial product requirement, and with "V" prefix are qualified for AEC-Q200, but it doesn't mean that Codaca Electronic products can absolutely meet specific industry norms and quality test standards in automotive electronics or more strict application fields. Codaca Electronic will be exempted from being responsible for the consequences of using Codaca products in automotive electronic or higher application field related to safety when without being aware of it.

CODACA ELECTRONIC CO., LTD